

Planning for Special Needs



Consolidated Planning Group, Inc. 281-690-1177 contact@cpgcares.net

Special Needs Planning:

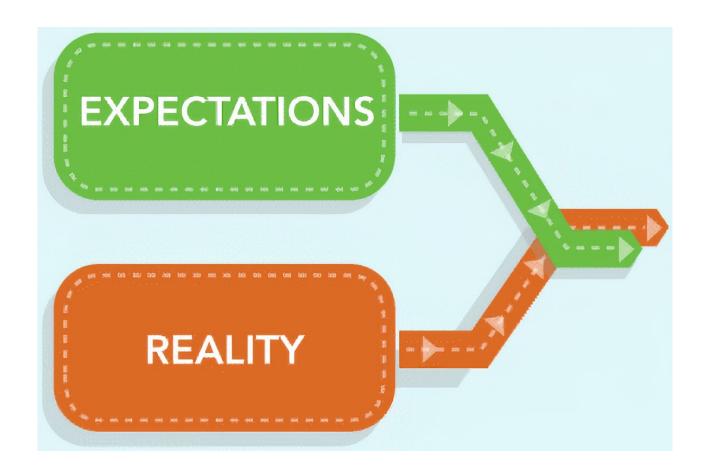
- Protection Plans
- Lifetime Care
- Transition Planning
- ABLE Accounts
- Advocacy



TRANSITIONS:

TIPS FOR LAUNCHING YOUR SPECIAL NEEDS TEEN INTO ADULTHOOD





REALISTIC EXPECTATIONS

- Understand diagnosis (challenges and
 - strengths)
- Nontraditional path?
- Keep an open mind and consider all options
 - Delay driver's license
 - Trade school/community college
 - TWC Vocational Rehab (VR)-Go to work
 - Registered Apprenticeships
 - Reduced college course load
 - Living at home vs. on campus
- No comparisons self-esteem is critical!



- Schools/colleges
- Extracurricular activities
- Career path
- Work setting

ACCOMMODATIONS

SCHOOL



- SAT/ACT, AP exams, college courses, graduate level exams
- Check requirements early and be prepared
- Determine what accommodations are necessary and why
- Updated testing (3-5 years)
- FERPA-Will be needed to release information
- Reasonable accommodation is required if it does not pose "undue hardship"
- www.dol.gov (Department of Labor)
- www.askjan.org (Job Accommodation Network)

Work



Educational Options Post High School

- Austin Community College STEPS
- College Living Experience-CLE
- Houston Community College VAST Academy
- Lamar University
- **❖** Lone Star College CyFair Career and Technical Education
- Lone Star College lifePATH®
- Lynn University Metamorphosis Program
- NonPareil Institute
- Texas A & M Aggie Achieve
- Texas A & M PATHS Program
- Texas State Technical College
- Texas Tech University CASE Program
- Sam Houston State University
- University of North Texas Workplace Inclusion & Sustainable Employment (UNTWISE)
- University of Texas Austin E4Texas
- West Texas A&M in Canyon WTLC Where the Learning Continues





What is Campus Connections:

- An innovative program is designed to support neurodiverse college students with various disabilities as they
 attend the post-secondary institution of their choice through either in-person or virtual support.
- They use a Wraparound Planning Process and the Birkman Method Assessment to build an individualized support team, which pairs each student with a Connections Coach who provides mentoring, guidance, and navigational support.
- This relationship empowers students to problem solve their concerns more effectively and efficiently while also fostering informed choice and greater self-advocacy.
- o Cost: \$1000 per month Private-Pay or Contact Your VR Counselor to Discuss Sponsorship

For More Information, Contact:

Email: CCApply@bloomconsultingco.com

Phone: 512-537-1661



HOW DO I GET STARTED WITH SPECIAL NEEDS PLANNING?

1

Understand the difference between a Special Needs Planner and Special Needs Attorney 2

Work with a special needs planner to help you formulate a plan

3

Gather all necessary planning documents

4


Develop a Letter of Intent

5

Formulate your vision of how you hope things will look for your special needs child

WHO WILL CARE FOR MY CHILD WHEN I'M GONE?

- Developing a future care plan now will answer these questions
- Consider touring care facilities such as Brookwood, Marbridge Foundation and Daymark Living
 - Waiting lists for these facilities can be 5 years or longer
- Make careful consideration before naming siblings as future care giver



HOW WILL MY CHILD'S CARE BE FUNDED?

- Preserve eligibility for State and Federally funded programs
- Establish a Special Needs Trust for their future care
- Current life insurance and assets provide funding for the special needs trust
- □ ABLE Account- 529-A Can contribute 16K per year and additional 12,880 if working. Disability must have begun prior to age 26.





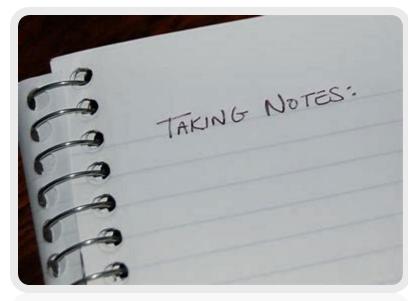






WHAT DO I NEED TO KNOW ABOUT ABLE ACCOUNTS?

- Beneficiary is account owner
- Income earned in account is not taxable
- Contributions are not deductible (although some states may offer state income tax deductions)
- Does not jeopardize SSI, Medicaid or other public benefits
- Supplemental benefits provided through SSI, Medicaid, SSI, etc.
- Special contribution and distribution limits





WHEN DO I NEED A SPECIAL NEEDS TRUST AND GUARDIANSHIP?

- A SNT will preserve benefit eligibility while providing resources for your special needs child
- Guardianship can be applied for 6 months prior to the child turning 18 years old
- Having a qualified Attorney to prepare these documents is necessary



GAP YEAR RESIDENTIAL PROGRAMS

Dynamy Internship Year

27 Sever Street Worcester, MA 01609

Stephanie Kozlowski – Director of Admissions admissions@dynamy.org 508-796-0190

Dynamy Internship Year is a non-therapeutic domestic gap year program in Massachusetts that offers career exploration through professional internship opportunities, apartment living, practical skills workshops, 1:1 advising and mentoring, and optional college courses. Students at Dynamy gain real-world and real-life experiences that will prepare them for college, a career and beyond!

THINGS TO REMEMBER WHILE PLANNING FOR SPECIAL NEEDS:

- How to develop a comprehensive Special Needs Care Plan
- Future Care Cost Estimates
- Texas Waivers-Interest Lists
- SSI & SSDI-Understanding the differences and knowing when to apply
- ABLE Accounts
- Beneficiary Designations
- Special Needs Trusts-How to fund them



- Child Support post 18 redirected to a Special Needs Trust
- Start touring Residential Living Facilities at age 15
- Guardianship, POA, HCPOA or Supported Decision Making
- Consider Guardianship 6 months before turning 18
- Post High School Education Options

MEET THE CONSOLIDATED PLANNING GROUP TEAM!



Allison Schaberg
Owner/Advisor



Jeff Schaberg Owner/Advisor



Michelle Morris Advisor



Andrew Morris Advisor



Meredith Haynes
Marketing Director







- •To schedule a free, personalized consultation:
- 1. Open the camera app on your phone
- 2. Hover over QR code
- 3. Click link!
- •Contact information:
- **•281-690-1177**
- contact@cpgcares.net



We invite you to take a moment to Like & Follow us on Facebook and Subscribe to our YouTube Channel!



